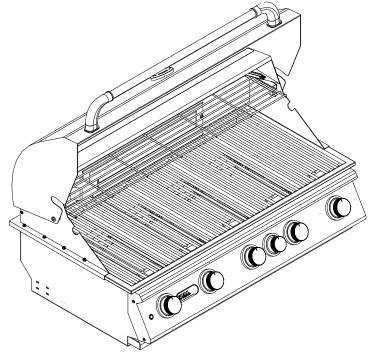
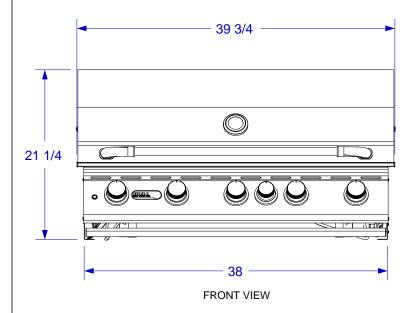


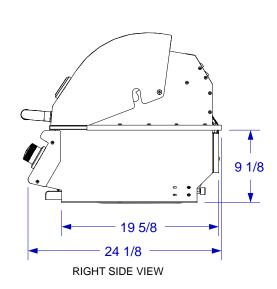
## BRAHMA GRILL SPEC SHEET

\*ISIAND MUST BE CONSTRUCTED WITH NON-COMBUSTIBLE MATERIALS; REFER TO GRILL OWNERS MANUAL



ISOMETRIC VIEW





## **NOTES:**

1. CUTOUT DIMENSIONS: 38 1/2"W X 21"D X 9 1/2"H

2. SCAIE: 1" = 1'-0" 3. REVISION: 10/2014